

Development Application

Resource and Waste Management Plan Form

Complete all relevant sections of this form and attach all required information with details outlined in the Central Coast Council DA Guidelines for Resource and Waste Management Planning.

Part A: Overview

Development details	
Site address:	DA number:
Lots: Brief description of proposal:	DPs:
brief description of proposal.	
Buildings and other structures currently on site:	
buildings and other structures currently on site.	

RWMP overview

This Resource and Waste Management Plan (RWMP) includes:



Site preparation

Part B completed

Site plan(s) attached

Supporting evidence attached



Construction

Part C completed

Site plan(s) attached

Supporting evidence attached



Occupancy

Part D completed

Site plan(s) attached

Supporting evidence attached

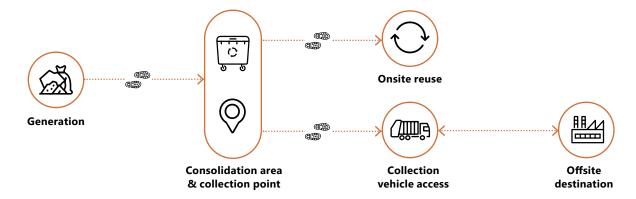


Refer to section: 'Site Preparation' of the *DA Guidelines for Resource and Waste Management Planning* for guidance to fill out Part B.

General information
Description of site preparation works:
Demolition or works contractor details:
Workers compensation insurance details:
Asbestos management details:
Hazardous waste management details:
General waste management facilities details:
Resource recovery facilities details:

S	ite preparation declaration		
1.	All asbestos waste will be managed in accordance with provisions of the NSW Work Health and Safety Regulation 2022.	Yes	No
2.	All hazardous waste will be managed and tracked in accordance with the provisions of the NSW Protection of the Environment Operations (Waste) Regulation 2014.	Yes	No

Typical site preparation touchpoint journey example



Materials (and waste) generation

	How will the material be managed?						
Type of Material	>10m³?	Material generated quantity (m³ or tonnes)	On-site re-use	Recycle (source separated & collected)	Recycle (collected unseparated)	Landfill	Quantity diverted from landfill
Asbestos							
Bricks							
Concrete							
Ceiling Tiles							
Electronic waste							
Excavation material							
Floor coverings							
Fixtures & fittings							
Garden organics & trees							
Glass							
Hazardous waste							
Metals (ferrous)							
Metals (non-ferrous)							
Mixed recycling							
Plasterboard							
Residual waste							
Timber (clean)							
Tiles							
Timber (treated)							
Other							

Recycling details					
Material	Principal offsite recycler details	Primary market for materials			

System overview

		Material 1	Material 2	Material 3
₩ ₩	Material or waste stream			
	Quantity			
© 0	Capture and consolidation area			
	Internal transfer			
\bigcirc	Onsite reuse			
	Transfer to collection			
	Collection point			
	Collection vehicle access			
	Offsite destination			
%	Recovery rate			

If this system overview is detailed in supporting evidence, provide reference details:

Risk assessment						
Touchpoint	Hazard	Risk	Mitigation control measures	Residual risk		

Site plan checklist

A site preparation site plan has been provided that clearly indicates:

Areas to be excavated or cleared

Structures to be demolished

Locations and dimensions of capture and consolidation bins and stockpiles

Travel paths of all materials and waste

Location of any onsite material reuse

Travel path of bins to collection point

Collection point location

Number and total area of bins to be presented at the collection point

Access paths for collection vehicles

Direction of traffic flow for internal access driveways and roads

Supporting evidence

Provide an overview of supporting evidence provided to demonstrate how site preparation resources and waste will be managed in accordance with the requirements set out in section: 'Site preparation' of the DA Guidelines for Resource and Waste Management Planning.



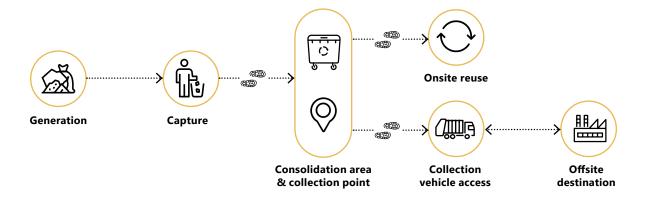
Refer to section: 'Construction' of the DA Guidelines for Resource and Waste Management Planning for guidance to fill out Part C.

General information
Description of construction works:
Construction works contractor details:
Workers compensation nsurance details:
Hazardous waste management details:
General waste
management facility details:
Resource recovery acilities details:

Construction declaration

All hazardous waste generated will be managed and tracked in accordance with the provisions of the NSW Protection of the Environment Operations (Waste) Regulation 2014.

Typical construction touchpoint journey example



Materials (and waste) generation

	How will the material be managed?						
Type of Material	>10m³?	Material generated quantity (m³ or tonnes)	On-site re-use	Recycle (source separated & collected)	Recycle (collected unseparated)	Landfill	Quantity diverted from landfill
Asbestos							
Bricks							
Concrete							
Ceiling Tiles							
Electronic waste							
Excavation material							
Floor coverings							
Fixtures & fittings							
Garden organics & trees							
Glass							
Hazardous waste							
Metals (ferrous)							
Metals (non-ferrous)							
Mixed recycling							
Plasterboard							
Residual waste							
Timber (clean)							
Tiles							
Timber (treated)							
Other							

Recycling details					
Material	Principal offsite recycler details	Primary market for materials			

System overview

		Material 1	Material 2	Material 3
À	Material or waste stream			
	Quantity			
	Capture			
	Internal transfer			
\$ \$ 	Consolidation area			
\bigcirc	Onsite reuse			
	Transfer to collection			
©	Collection point			
<u>A</u>	Collection vehicle access			
%	Recovery rate			

If this system overview is detailed in supporting evidence, provide reference details:

Risk assessment						
Touchpoint	Hazard	Risk	Mitigation control measures	Residual risk		

Site plan checklist

A construction site plan has been provided that clearly indicates:

Locations and dimensions of capture bins

Travel paths of all materials and waste onsite

Locations, numbers and dimensions of consolidation bins and stockpiles

Dimensions of any designated consolidation areas

Travel path of bins to a collection point

Collection point location

Number and total area of bins to be presented at the collection point

Access paths for collection vehicles

Direction of traffic flow for internal access driveways and roads

Location of any onsite material reuse

Supporting evidence

Provide an overview of supporting evidence provided to demonstrate how construction resources and waste will be managed in accordance with the requirements set out in the section: 'Construction' of the DA Guidelines for Resource and Waste Management Planning.



Refer to section: 'Occupancy' of the *DA Guidelines for Resource and Waste Management Planning* for guidance to fill out Part D.

General information

Development type:

Brief description of development:

Residential single dwelling

Multi-unit residential development

Multi-use development

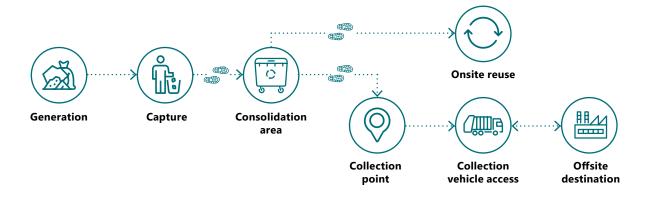
Non-residential development

Management arrangements

Identify the key stakeholders that will interface with the system and detail their roles and responsibilities:

Stakeholder	Role and responsibility

Typical construction touchpoint journey example



System overview

		Material 1	Material 2	Material 3
	Material or waste stream			
	Quantity			
	Capture			
	Internal transfer			
\$ 8	Consolidation area			
O	Onsite reuse			
	Transfer to collection			
©	Collection point			
	Collection vehicle access			
	Offsite destination			

If this system overview is detailed in supporting evidence, provide reference details:

Risk Assessment

Touchpoint	Hazard	Risk	Mitigation control measures	Residual risk

Required outcomes

Demonstrate how each touchpoint will create safety, deliver efficiency, protect amenity and build a circular economy across the touchpoints.













Generation & capture:



Internal transfer:



Consolidation area:



Internal transfer:



Collection point:



Vehicle access:

Site plan checklist

An occupancy site plan has been provided that clearly indicates

The size and locations of material and waste capture bins

Internal transfer routes

The size and locations of consolidation areas

Space provided for access to and manoeuvring of bins and equipment

Consolidation areas adequately screened to reduce visibility of bins

Construction details of consolidation areas

The transfer route to collection point (or destination)

The collection point

Collection vehicle access route

Adequate clearance, layout and strength of collection vehicle access route

Direction of traffic flow for internal access driveways and roads

Location of any onsite reuse

Supporting evidence

Provide an overview of supporting evidence provided to demonstrate how occupancy resources and waste will be managed in accordance with the requirements set out in section: 'Occupancy' of the DA Gudelines for Resource and Waste Management Planning.

Part E: Declaration

Lawful disposal of waste declaration

Under the NSW Protection of the Environment Operations Act 1997, both the owner and transporter of waste are legally responsible for ensuring that waste is taken to a place that can lawfully accept it.

I declare that:

1.	This development achieves the resource and waste management outcomes and requirements set out in the DA Guidelines for Resource and Waste Management Planning.	Yes	No
2.	All works and final construction of resource and waste management systems will be undertaken in accordance with this plan.	Yes	No
3.	The information provided in this resource and waste management plan submission is to the best of my knowledge true.	Yes	No

General declaration

I de	clare that:			
1.	This development achieves the resource and waste outcomes and requirements set out in the DA Guid for Resource and Waste Management Planning.	•	Yes	No
2.	All works and final construction of resource and waste management systems will be undertaken in accordance with this plan.		Yes	No
3.	The information provided in this Resource and Was submission is to the best of my knowledge true.	te Management Plan	Yes	No
Pre	pared by:	Date:		
Siai	nature:			

Office use only

An updated construction Resource and Waste Management Plan is required prior to issue of Construction Certificate.

An updated occupancy Resource and Waste Management Plan is required prior to issue of Occupancy Certificate.